



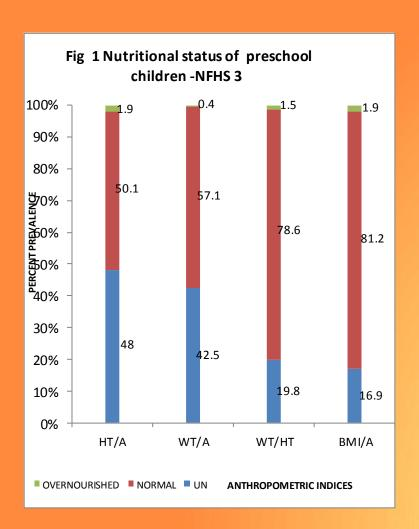


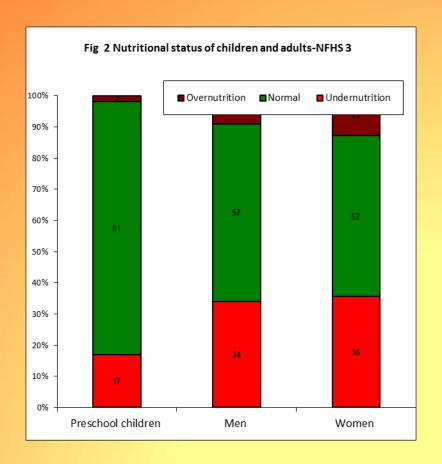
# National Steering-cum-Monitoring Committee (NSMC) Meeting

24th August, 2012, Shastri Bhavan, New Delhi



# **Nutritional status in the country**



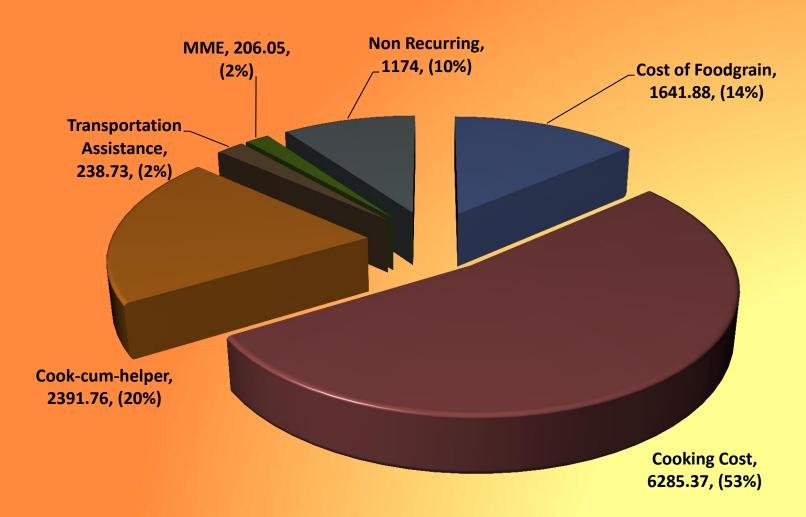


# Coverage

- MDM covered 10.54 Crore children of primary and upper primary classes in 12.31 Lakh Govt., Govt. aided, local body, and NCLP Schools as well as Education Guarantee Scheme (EGS) / Alternative Innovative Education (AIE) centers including Madarsas / Maqtabs supported under SSA during 2011-12.
- ☐ Rs 48000 crores allocated for the programme during the 11<sup>th</sup> five year plan; Rs 38,400 crores spent during the plan.
- □ Rs 11,937 crore allocated for the programme during the current financial year



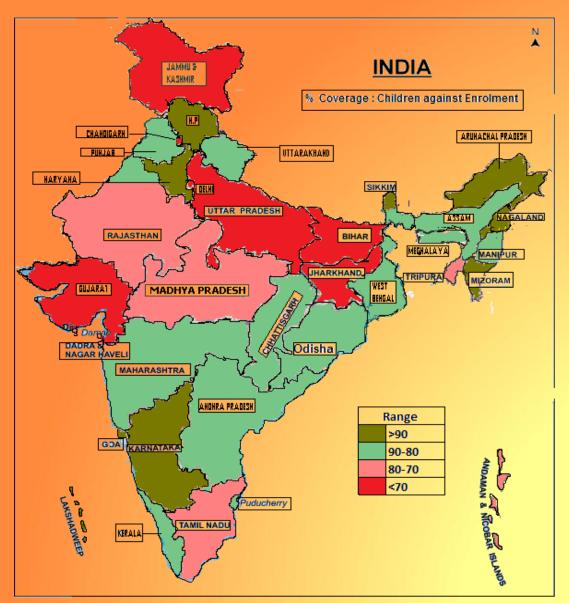
# Component-wise budget allocation (Rs. in Crore): 2012-13



#### **Area of Concern**

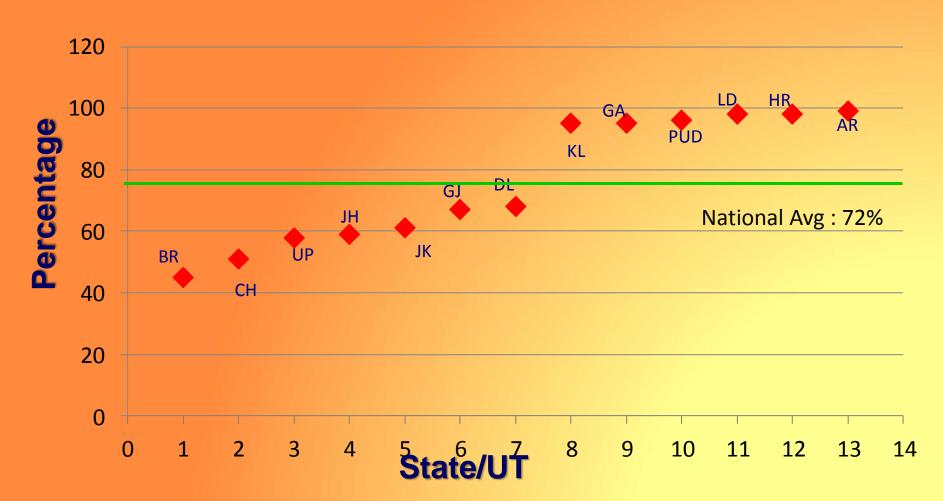
- Beneficiaries against enrolment
- Completion of Kitchen-cum-stores
- Poor performing districts focus
- Operationalising of Data feeding into the MIS portal.
- SSMC meetings
- Timely Submission of MPR and QPRs
- Management Structure & Capacity building of stakeholders
- Delays in release of funds Use of Green channel scheme of Govt. of Andhra Pradesh to expedite release of funds
- Grievance Redressal Mechanisms
- Construction of dining hall
- Awareness Campaign

# % Coverage of Children vs. Enrolment



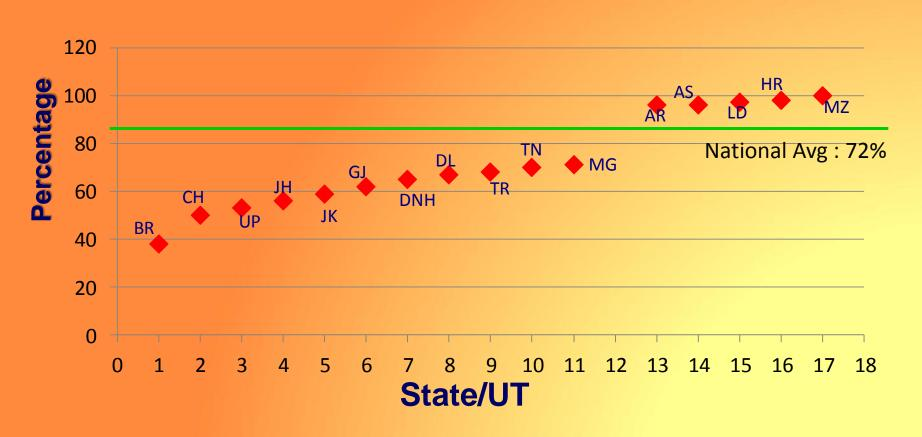
# **Enrollment vs. Beneficiary (Pry)**

**❖ 22 States/UTs are in between 74% to 94%** 



# **Enrollment vs. Beneficiary (Up. PY)**

#### ❖ 19 States/UTs are in between 75% to 94%

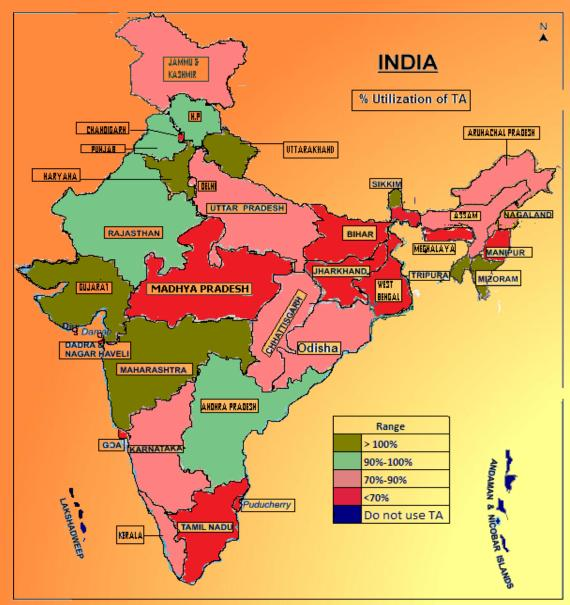


# % Utilization of Foodgrain vs. Allocation



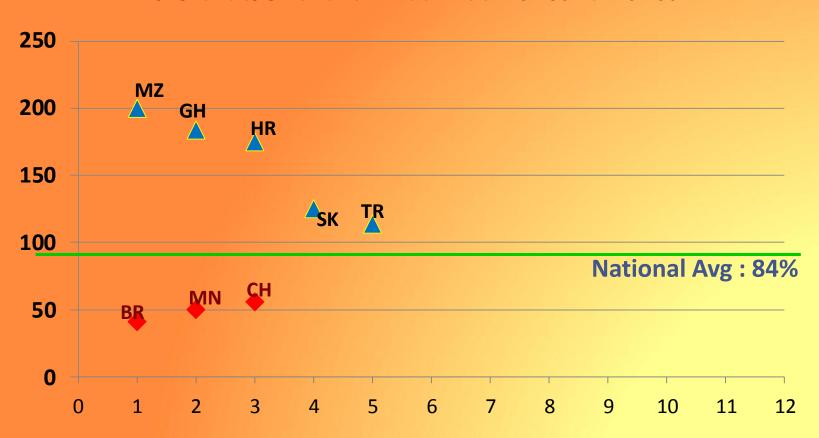


# % Utilization of TA vs. Allocation



# **TA Utilization**

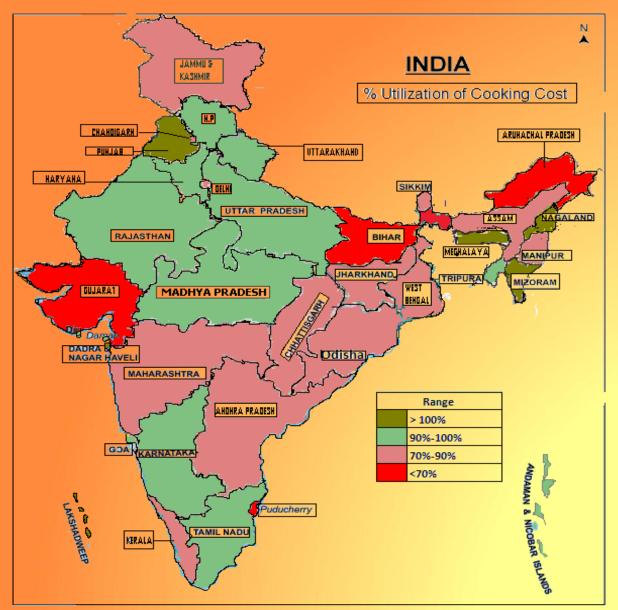
❖ 25 States/UTs are in between 57% to 104%.



# **Payment to FCI**

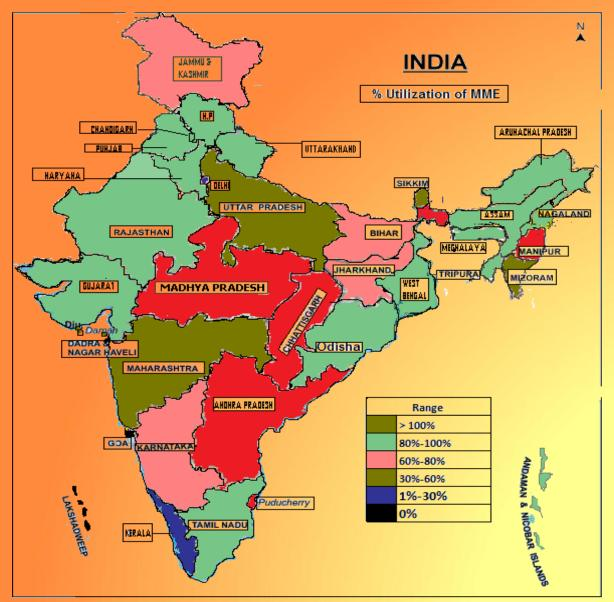
- □ FCI raised bills for Rs. 1231.13 crore till 31<sup>st</sup> March, 2012 November, 2011; payment of Rs. 865.36 crore has been made to FCI by various States/UTs.
- □ Payment of Rs. 365.77 crore is pending as on 31<sup>st</sup> March, 2012.
- ☐ Significant amounts are due from the States of Assam (77%), Sikkim (71%), Rajasthan (64%), Bihar (58%), West Bengal (46%), Arunachal Pradesh (37%), Jharkhand (34%) and Uttar Pradesh (32%).

# % Utilization of Cooking Cost vs. Allocation



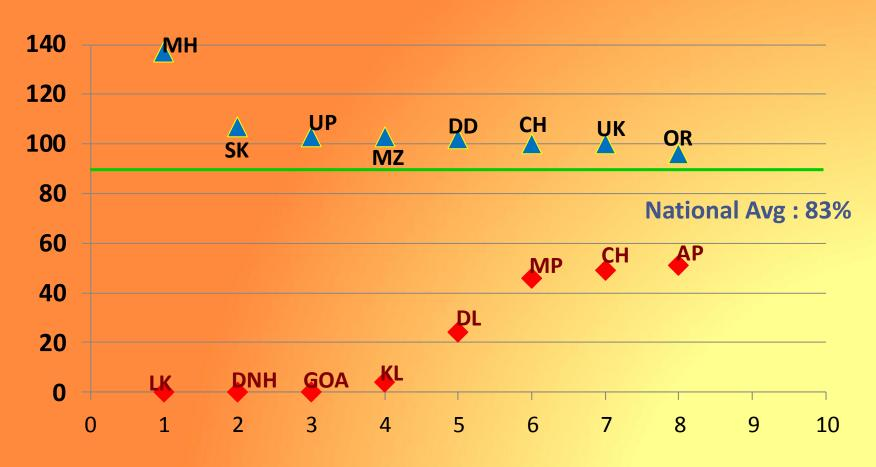


#### % Utilization of MME vs. Allocation



#### **MME** Utilization

❖ 19 States/UTs are in between 54% to 95%.



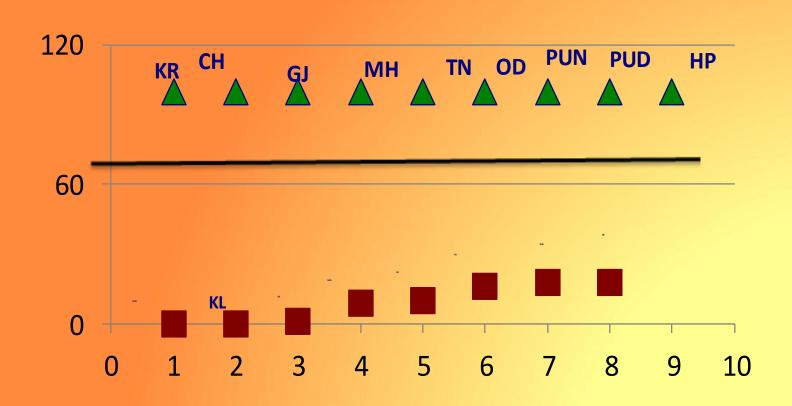
#### **Construction of Kitchen-cum-Stores**

- 9,55,473 kitchen-cum-stores were sanctioned from 2006-07 till 2011-12. 5,60,546 (59%) kitchen-cumstores have been constructed so far. Construction is in progress in r/o 95,867 (10%) kitchen-cum-stores.
- ☐ Kerala, Mizoram and Maharashtra have constructed 13%, 26% and 27% of the sanctioned kitchen-cumstores.
- Construction is yet to start in Maharashtra (47436), Jharkhand (26455), West Bengal (28648), Bihar (19724), Uttar Pradesh (17539) and Odisha (10930).
- States viz. Maharashtra, Kerala, Jammu & Kashmir etc. are requested to submit the proposal within 15 days.

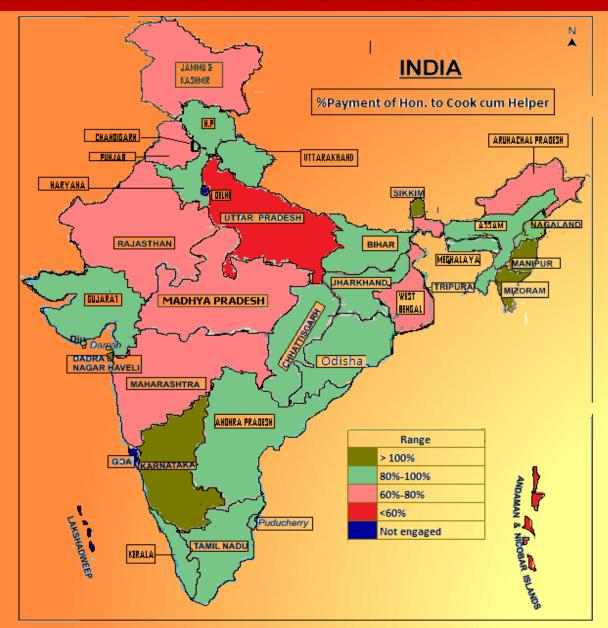
❖ 18 States/UTs are in between 21% to 98%.

National Avg: 69%



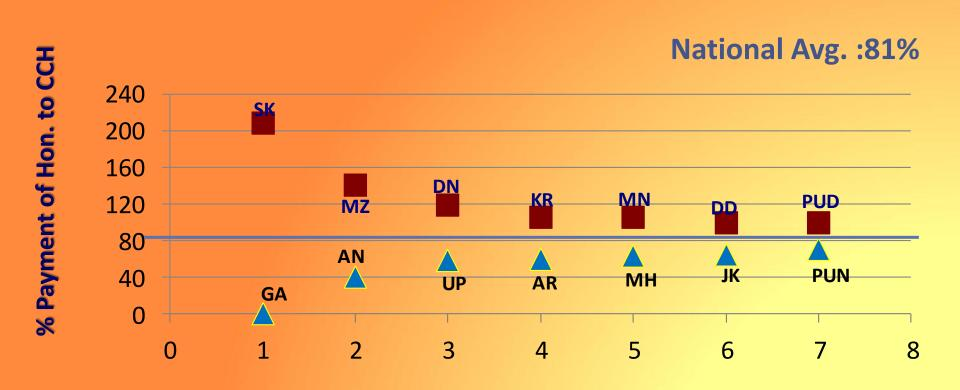


#### % Utilization of Hon. to CCH vs. Allocation



## Payment of Honorarium to Cook-cum-Helper

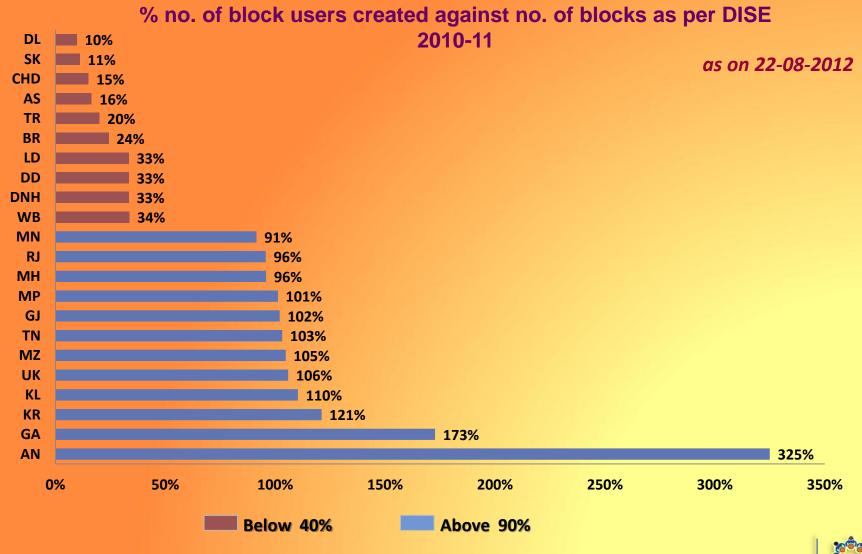
**❖ 21 States/UTs** are in between 72% to 100%.



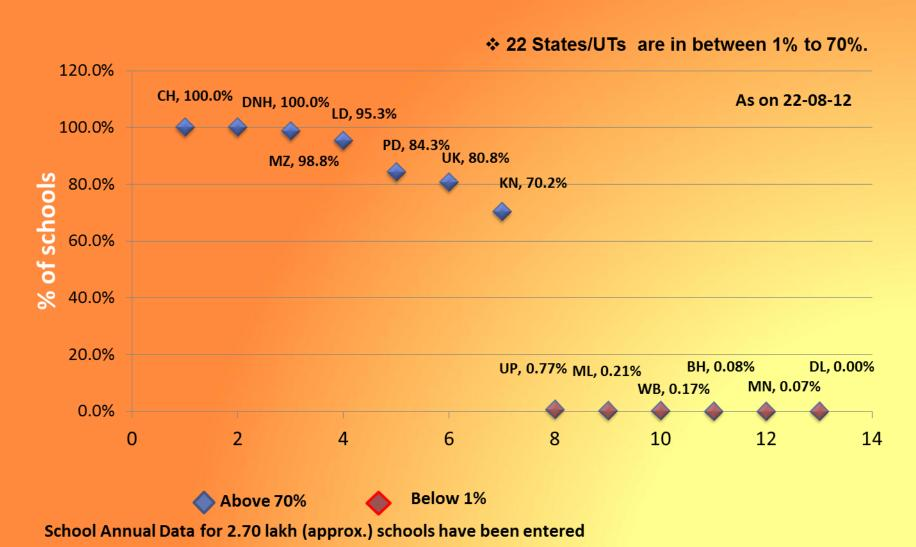
# **Management Information System**

- Web portal for MDM has been launched.
- □ The MIS portal for Mid Day Meal consists of three following stages to make MIS functional fully:
  - Pre-requisite Steps for data feeding.
  - Fund flow and food grain management.
  - Generation of Annual Work Plan & Budget.

# User ID Creation at Block Level by the States/UTs For Data Entry into the MIS portal



### **School Annual Data Entry**





# **School Monthly Data Entry**



School Monthly (April, 2012) Data for 1.36 lakh (approx.) schools have been entered



# Interactive Voice Response System(IVRS)

- ☐ Draft Request for Proposal (RFP) has been prepared for empanelment of vendors and submitted to IFD for its approval.
- The draft RFP will be circulated to all the States / UTs to seek their suggestions also before releasing advertisement for empanelment of the vendors.
- The Technical and Financial Committee is being constituted by MHRD for empanelment of vendors at National level.
- The committee comprising of members from State, MHRD, NIC and Central Project Monitoring Unit will select the vendor from empanelled vendors for a particular State,
- □ The target date to roll out the MIS with IVRS is 31<sup>st</sup> December, 2012

#### **Review Missions**

- MHRD has constituted Review Mission consisting of representative MHRD, State Govt., UNICEF and Office of supreme court Commissioner.
- □ 1st Review mission visited 3 States viz. Uttar Pradesh, Assam, and Bihar during 2009-10.
- □ 2nd Review Mission visited 2 States viz. Andhra Pradesh, Gujarat during 2010-11
- □ 3rd Review Mission visited 8 States viz. West Bengal, Madhya Pradesh, Maharashtra, Kerala, Tamilnadu, Uttarakhand, Jharkhand and Odisha during 2011-12



#### **Recommendations of the Review Missions**

- ☐ To narrow the gap between enrollment vs. actual number of children availing MDM.
- □ Creation of Separate MDM cell for Monitoring and Supervision of MDMS. Maintenance of records at all levels.
- □ Fund flow mechanism transfer of funds upto school level to ensure full utilization of funds (eg. Madhyan Bhojan Nidhi in Uttar Pradesh).
- Utilization of MME funds (including evaluation studies).
- □ Community involvement activate SMC and VEC for a watch on the MDM.
- ☐ Regular SSMC meetings to be held.
- Establishment of Grievance Redressal Mechanism at all levels.

GOAL OF INDIA, MINISTRY OF HED

☐ Promotion of gas based and use of energy from Renewable, non-conventional energy resources for cooking MDM. ☐ Training of cooks-cum-helpers on aspects of hygiene, health, sanitation, cooking and serving. Capacity building activities of community to be undertaken. Module on roles and responsibility of teachers under MDM. Inter State exposure visit for officials of State Governments officials to enable them to learn best practices. Setting up of State Review Mission to review the Scheme in district in bi-monthly basis. Use of MIS integrated with IVRS - Introduction of Social Audit Mechanisms. ☐ The option of cluster kitchens run by SHGs should be

explored before operationalizing centralized kitchens.

## **Poor Performing Districts**

- □ 144 poor performing districts identified on the basis of performance of Scheme during 2011-12.
- Left Wing Extremism affected districts identified by MHA are 83
- Out of the 144 districts
  - 17 are LWE districts
  - 17 Tribal districts
  - 11 in the North Eastern States (Tripura 3, Meghalaya 4,
    Assam 4) and
  - 13 in the hilly areas (Uttarakhand 4, J&K 9).

# **Way forward**

- Real time monitoring of the scheme through MIS integrated with IVRS.
- Social audit of the Scheme
- Setting up of Model Kitchen-cum-Training Centres
- Science and Technology interventions in Mid Day Meal Scheme
- Monitoring of Centralized kitchens run by NGO / Trust
- Revision of cooking cost based on the Mid Day Meal Price Index



#### Contd....

- ☐ Special focus on poor performing districts (144)
- □ Revision of honorarium to cook-cum-helpers
- Preparation of guidelines for testing of food samples
- Capacity building of the stakeholders of MDMS
- Development of MDM composite index to rank the States and felicitate the better performing States
- Observance of MDM Month during November and MDM Day on 24<sup>th</sup> November every year to asses the performance and see the preparedness for the next year



#### Contd....

- ☐ Introduction of exposure visits to better performing States
- □ Formation of State Review Mission to visit at least two districts during the year
- Revision of Terms of Reference in respect of Mid Day Meal Scheme for Monitoring Institutes



# Thank You!